

# Crop Insurance Update/Farm Bill Review 2021 Crop Year

Doug Yoder
Crop Agency Manager, COUNTRY Financial®

# Agenda

#### **Crop Insurance Enhancements for 2021**

- 1. Quality Loss Option (QL)
- 2. Enhanced Coverage Option (ECO)
- 3. Added Value Enhancement (AVE)

#### **Farm Bill Review**

- 1. Review of Features/Changes
- 2. Key Dates
- 3. ARC/PLC Refresher
- 4. Review of Initial ARC/PLC Election Results
- 5. 2019 Payment Review
- 2020 Payment Projections
- 7. 2021 Decision

# Quality Loss Option (QL)

- Brand new option for 2021 crop year
- QL option allows the insured to improve their Actual Production History (APH) for years in which they suffered a quality loss
- When QL is elected, insureds may replace a quality adjusted yield with an actual yield based on total production prior to any quality adjustment reduction
  - This is referred to as QL replacement, thereby increasing their actual yields for individual crop years
- QL Replacement only applies when a NOTICE OF LOSS was timely filed and the crop had "quality-adjusted" production to count, regardless of whether an indemnity payment occurred

## QL Eligibility

- To be applicable for the current crop year, the insured must elect Quality Loss (QL):
  - By the Sales Closing Deadline
  - On a per crop, per county basis
- The QL option is continuous election that remains in effect unless cancelled

Quality Loss (QL) is available for the following crops:

 Barley, Buckwheat, Canola, Corn, Cotton, Flax, Grain Sorghum, Malting Barley, Oats, Rice, Rye, Safflower, Soybeans, Sunflowers, and Wheat

Quality Loss (QL) Option will be available for:

- Yield Protection (YP)
- Revenue Protection (RP)
- Revenue Protection w/ Harvest Price Exclusion (RPHPE)
- APH

Quality factors that qualify for QL adjustment include:

 Grade, Test Weight, Defects, Sprout Damage, Falling Numbers, Light Smutty, Smutty, Garlicky, Ergoty, Musty Odor, Sour Odor, COFO, Substances or Conditions Injurious to Human or Animal Health

- QL may be used in any combination along with Trend Adjustment (TA), Yield Adjustment (YA), Yield Cup (YC), and Yield Exclusion (YE)
- QL can apply to prior crop years in your APH database that had quality losses if a Notice Of Loss for that applicable crop year was submitted
- There is no limit to the number of actual yields that can be replaced
- QL applies to all actual yields eligible for replacement for pre-quality actual yields for all APH databases unless the insured opts out in writing by the **Production Reporting Date**

### QL and Yield Floors

#### **Yield Floors:**

- APH databases without QL replacement of actual yields remain eligible for Yield Floors
- Approved APH yields using QL replacement of actual yields are not eligible for Yield Floors
- NOTE: If an APH database is "Yield Floored", the QL Option may not be a benefit

# QL Example

Crop Year	Quality Adjusted Production	Acres	Quality Adjusted Yield	Pre- Quality Adjusted Production	Pre- Quality Adjusted Yield
2011	782	9.30	84	782	84
2012	630	9.60	66	630	66
2013 L	574	9.50	60	761	80
2014	184	9.30	20	184	20
2015 L	527	9.00	59	555	62
2016	751	9.00	83	751	83
2017	480	5.00	96	480	96
2018	415	5.00	83	415	83
2019 L	528	11.12	47	679	61
2020	874	8.00	109	874	109
	Appro	ved Yield:	70.7		74.4

### Additional Coverage Options

#### **RMA Options**

- Supplemental Coverage Option (SCO)
  - County based coverage from 86% down to your coverage level
- Enhanced Coverage Option (ECO)
  - County based coverage from either 90% or 95% down to 86%

#### **COUNTRY Financial Options**

- Soil Type Plus (STP)
  - 90% or 95% coverage level on your farm's individual APH and soil type
- Added Value Enhancement (AVE)
  - Additional commodity price protection on band of bushels you select within your federal crop coverage

### What is ECO?

Enhanced Coverage Option (ECO) is a new option offered as part of the USDA's Federal Crop Insurance program

- ECO provides <u>Area-Based</u> (County) coverage for a portion of the deductible of your underlying federal crop policy similar to Supplemental Coverage Option (SCO)
- ECO offers 2 Coverage Levels: (Area Loss Triggers)
  - 95%
  - 90%
- Trigger means the percentage of expected yield or revenue at which a loss triggers a claim

### What is ECO?

#### ECO:

- Must be purchased with an underlying individual crop policy: ECO has the same purchase deadline
- Is treated as an endorsement to the underlying individual crop policy and therefore must be purchased from the same company and agent
- ECO is a <u>continuous</u> endorsement to the following plans:
  - YP (Yield Protection)
  - RP (Revenue Protection)
  - RPHPE (Revenue Protection with Harvest Price) Exclusion)
  - APH (Actual Production History)
  - YDO (Yield Based Dollar Amount of Insurance)

### ECO Availability, Prices and Yields

#### ECO availability:

- Corn All counties in IL
- Soybeans All counties in IL
- Grain Sorghum Select counties in IL
- Hybrid Seed Corn Select counties in IL
- Popcorn Select counties in IL
- Oats Select counties in IL

#### **ECO Prices and Yields:**

- Same Projected (February) and Harvest (October) prices as Individual Plans of Insurance
- Same Expected & Final Yields as Area Plans of Insurance

### **ECO Coverage Range**

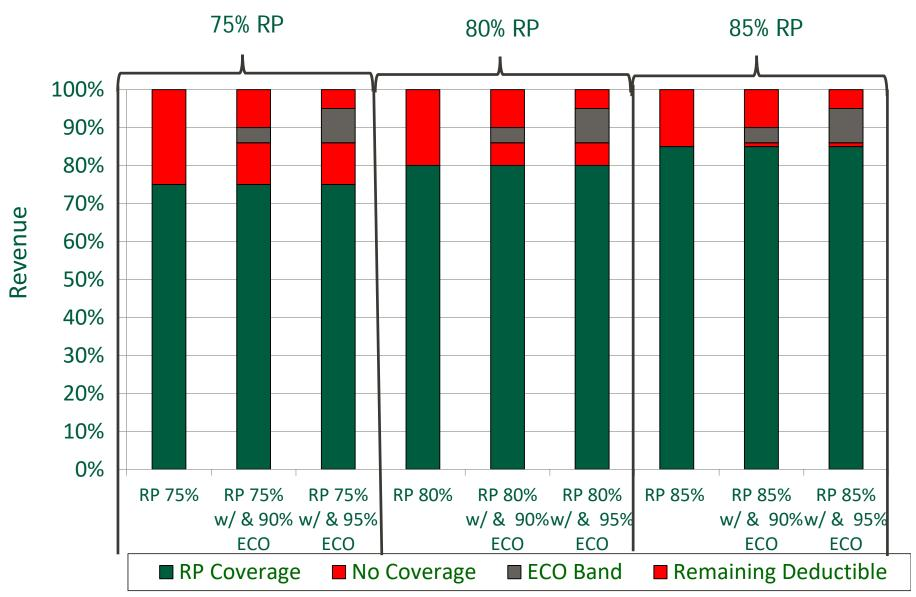
ECO covers a band from 86% (where SCO coverage ends) up to 90 or 95% of expected crop value

- ECO Coverage level 95 provides 9% additional coverage (95% - 86%)
- ECO Coverage level 90 provides 4% additional coverage (90% - 86%)

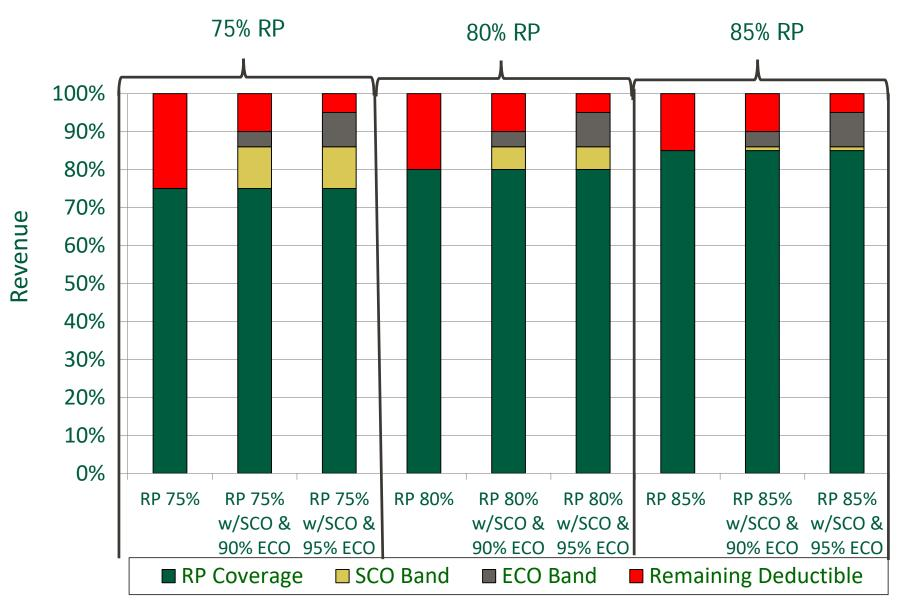
# **ECO Premium Subsidy**

ECO Subsidy Factors					
ECO - Plan 90% Coverage 95% Coverage					
ECO - RP	0.440	0.440			
ECO – RPHPE	0.440	0.440			
ECO – YP/APH/YDO	0.510	0.510			

### RP & ECO at Various Coverage Levels



#### RP, SCO & ECO at Various Coverage Levels



## Added Value Enhancement (AVE)

- AVE is COUNTRY Financial's newest supplemental insurance policy designed to work in conjunction with Federal Crop Insurance coverage (RP, RP-HPE or YP)
- AVE is a flexible insurance management tool that provides increased coverage per bushel on your riskier levels of production by:
  - Allowing you to increase the grain price used to calculate your guarantee
  - While eliminating the speculative nature of other price additive private pricing products
- AVE provides a Supplemental Coverage Band and Supplemental Price Election selected by the farmer
- Available for Corn, Soybeans, and Winter Wheat (2022)

#### **AVE Details**

- AVE works in conjunction with your Basic, Optional or Enterprise unit from your underlying Federal Crop Insurance policy
- Your underlying Federal Crop Insurance policy will be used to establish AVE's supplemental coverage, supplemental price/bushel and premium
  - AVE coverage band begins at your crop insurance guarantee/trigger level and works downward from there
- Coverage for AVE must be elected by the Sales Closing Date for your underlying Federal Crop Insurance policy
- Premium will be due at the same time as Federal Crop Insurance premium

#### **AVE Details**

#### Two simple steps:

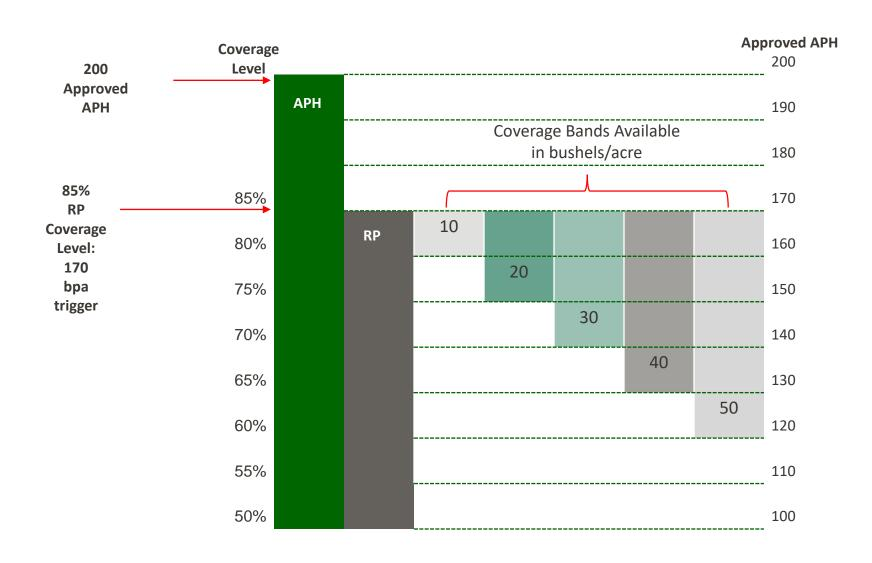
- 1. You decide how many bushels you wish to protect with this extra coverage (Supplemental Coverage Band)
- 2. You select how much additional price/bushel protection you want on your selected band of coverage (Supplemental Price Election)

## Step 1: Supplemental Coverage Band

- You select the additional coverage you want
  - Maximum Supplemental Coverage available is dependent on the coverage level selected on your underlying Federal Crop Insurance policy
  - Is available in 5% increments

Underlying Coverage Level	Available Supplemental Coverage Band Range
85%	5-35%
80%	5-30%
75%	5-25%
70%	5-20%
65%	5-15%
60%	5-10%
55%	5%
50%	Not Available

# Supplemental Coverage Band Example



### Step 2: Supplemental Price Election

- You select the additional price/bushel protection you want
  - Supplemental Price is dependent on the base price established on your underlying federal crop insurance policy:
    - February average of December corn futures
    - February average of November soybean futures
  - Is available in 5% increments
  - Maximum of 25%

# Supplemental Price Election Example

**Corn**: February average (base price) = \$4.00/bushel

- Possible AVE Supplemental Price Elections:
  - 5% = \$.20/bushel
  - 10% = \$.40
  - 15% = \$.60
  - 20% = \$.80
  - 25% = \$1.00

Soybeans: February average (base price) = \$10.00/bushel

- Possible AVE Supplemental Price Elections:
  - 5% = \$.50/bushel
  - 10% = \$1.00
  - 15% = \$1.50
  - 20% = \$2.00
  - 25% = \$2.50

# RP + AVE Example; Coverage & Guarantees

	Approved APH (bu./acre)	200 bpa
	RP Coverage Level %	85%
	RP Projected Price (Feb avg.)	\$3.88/bushel
	RP Revenue Guarantee/acre (200 x .85 x \$3.88)	\$659.60/acre
Stop 1	AVE Supplemental Coverage Band %	15%
Step 1	AVE Supplemental Coverage bpa ( 200 x .15)	30 bpa
	AVE Supplemental Coverage Band	170 - 140
Step 2	AVE Supplemental Price Election %	20%
	AVE Supplemental Price Election \$/bu (\$3.88 x .20)	\$.78/bushel
	AVE Supplemental Coverage/acre (30 x \$.78)	\$23.40/acre

### Premium Example

Champaign Cty, Corn, 200 bu APH, RP, Enterprise Units

	Supplemental Price Election				
Coverage Band Election	5%	10%	15%	20%	25%
5%	\$.45/a	\$.92/a	\$1.36/a	\$1.83/a	\$2.28/a
10%	\$.77/a	\$1.58/a	\$2.36/a	\$3.17/a	\$3.94/a
15%	\$.99/a	\$2.04/a	\$3.03/a	\$4.07/a	\$5.06/a
20%	\$1.13/a	\$2.31/a	\$3.43/a	\$4.62/a	\$5.74/a
25%	\$1.21/a	\$2.48/a	\$3.68/a	\$4.95/a	\$6.16/a
30%	\$1.29/a	\$2.64/a	\$3.93/a	\$5.29/a	\$6.58/a
35%	\$1.36/a	\$2.79/a	\$4.14/a	\$5.57/a	\$6.93/a

\*Using 2020 Base Price of \$3.88

These are only examples of possible premium levels. Please visit your crop agent to discuss your actual premium using your personal selection of policy, coverage level, APH, unit structure, practice, etc.

#### Comparing Additional Liability Coverage to Additional Premium

	Supplemental Price Election					
Coverage Band Election	5%	10%	15%	20%	25%	Additional:
	\$.45/a	\$.92/a	\$1.36/a	\$1.83/a	\$2.28/a	Premium
5%	\$1.90/a	\$3.90/a	\$5.80/a	\$7.80/a	\$9.70/a	Liability
	\$.77/a	\$1.58/a	\$2.36/a	\$3.17/a	\$3.94/a	Premium
10%	\$3.80/a	\$7.80/a	\$11.60/a	\$15.60/a	\$19.40	Liability
	\$.99/a	\$2.04/a	\$3.03/a	\$4.07/a	\$5.06/a	Premium
15%	\$5.70/a	\$11.70/a	\$17.40/a	\$23.40/a	\$29.10/a	Liability
	\$1.13/a	\$2.31/a	\$3.43/a	\$4.62/a	\$5.74/a	Premium
20%	\$7.60/a	\$15.60/a	\$23.20/a	\$31.20/a	\$38.80/a	Liability
	\$1.21/a	\$2.48/a	\$3.68/a	\$4.95/a	\$6.16/a	Premium
25%	\$9.50/a	\$19.50/a	\$29.00/a	\$39.00/a	\$48.50/a	Liability
	\$1.29/a	\$2.64/a	\$3.93/a	\$5.29/a	\$6.58/a	Premium
30%	\$11.40/a	\$23.40/a	\$34.80/a	\$46.80/a	\$58.20/a	Liability
	\$1.36/a	\$2.79/a	\$4.14/a	\$5.57/a	\$6.93/a	Premium
35%	\$13.30/a	\$27.30/a	\$40.60/a	\$54.60/a	\$67.90/a	Liability

### **AVE Advantages**

- Provides additional coverage-YOU decide how much
- Provides additional grain price guarantee on band of bushels you select; grain marketing advantage
  - Not dependent on a market rally to obtain a better price
- Flexible
  - You decide how many bushels you wish to add the additional protection on
  - You decide how much additional grain price to add to your protected bushels
- Easy to understand
- Affordable
  - You can tailor your additional coverage to match your budget
- Works in conjunction with your federal crop insurance policy and coverage



Farm Bill Update: 2021

*Information and Options* 

Doug Yoder
Crop Agency Manager, COUNTRY Financial®

#### Basic Information

- 1. Initial ARC/PLC election was for the 2019 and 2020 crop years
- 2. Annual election after that: 2021, 2022, & 2023
  - Significantly more flexible
- Modifications to ARC & PLC calculations
- 4. No Change in Base Acres
  - Base acreage updates and reallocations were not offered in the 2018 Farm Bill
- 5. Yield Update Opportunity in 2020
  - Good for PLC only but recommended for all
- Loan Rate Increases
- 7. Payment Limits Unchanged

#### Major Changes from 2014 to 2018

#### PLC:

Effective Reference Price; new price escalator

#### ARC-CO:

- Protection and payments will now be calculated using the county the land is physically located in
- RMA yields rather than NASS survey yields
- Trend-Adjusted Yields will be used
- Effective Reference Price; new price escalator

#### Major Changes from 2014 to 2018

#### 3. Ten Acre Rule:

- Farms can now be added together to meet the Ten Acre Rule
- **4. T-Yield:** Plug yields are now 80% of county t-yield, rather than 70% in 2014 farm bill

#### 5. Benchmark Revenue:

- Benchmark yield and prices used to construct county benchmark revenue will lag one year
- Since you are now allowed to change program election yearly, this change will allow you to know the ARC-CO guarantee when you make your election

### Key Dates

#### March 15, 2021:

- ARC/PLC election deadline for 2021 crop year
- If an election is not submitted to FSA by March 15, that farm will automatically default to the previous election on that farm from the prior crop year

Enrollment, signing of the contract, is required each year

If a producer has a multiyear contract and makes an election change for 2021, signing a new contract will be necessary

March 15, 2022: ARC/PLC election deadline for 2022 crop year

March 15, 2023: ARC/PLC election deadline for 2023 crop year

### ARC/PLC Decision

#### Who Makes the ARC/PLC Decision

• All *Producers* on a farm must make a unanimous election of the ARC/PLC decision

#### **Definition:**

The term "producer" means an owner, operator, landlord, tenant, or sharecropper that shares in the risk of producing a crop and is entitled to share in the crop available for marketing from the farm or would have shared had the crop been produced

#### Summary of Choices

#### **Price Loss Coverage**

- Fixed reference target price program
- Max payment rate: Effective Reference Price (ERP) national loan rate
- Payments on 85% of a crop's base acres
- Only option that will utilize updated payment yields
- Only option eligible for SCO

#### ARC-CO

- Revenue program: 5-year Olympic avg. of county yields & ERP
- Separate guarantee for each crop
- Guarantee = 86% of benchmark revenue
- Max payment = 10% of benchmark revenue
- Payments on 85% of crop's base acres
- Not eligible for SCO

#### ARC-IC

- Revenue program: 5-year Olympic average of farm revenues
- Whole farm program for covered crops
- Max payment: 10% of benchmark revenue
- Payment on 65% of total base acres
- Not eligible for SCO

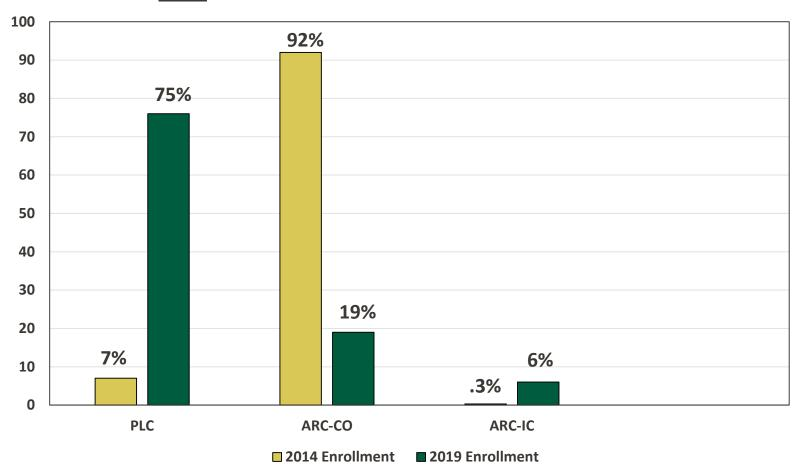
# US 2019 ARC/PLC Election Results

	In Million Acres				
	Total US Base Acres	US Corn		US Wheat Base	
PLC	177.0	72.0	7.6	59.0	
ARC-CO	66.5	17.7	43.0	3.7	
ARC-IC	9.8	5.6	3.3	.7	
Total	253.3	95.3	53.9	63.4	

	Total US Base Acres		US Soybean Base	US Wheat Base
PLC	70%	75%	14%	93%
ARC-CO	26%	19%	80%	6%
ARC-IC	4%	6%	6%	1%

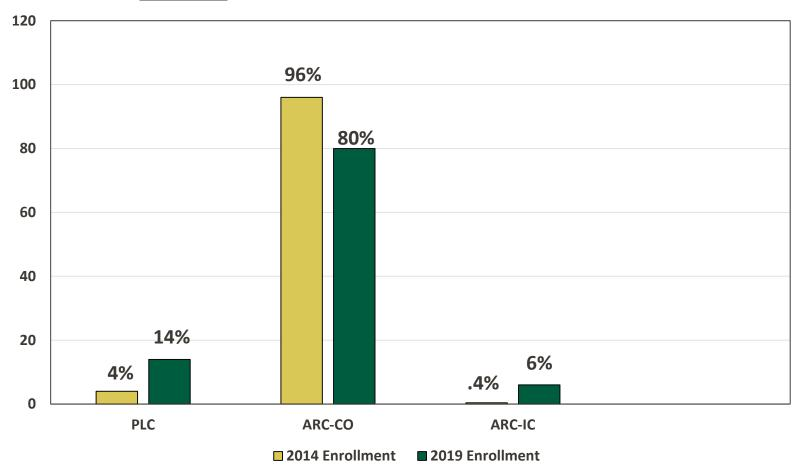
# US ARC/PLC Election Results

#### **Corn Enrollment in 2014 FB vs. 2019 Enrollment**



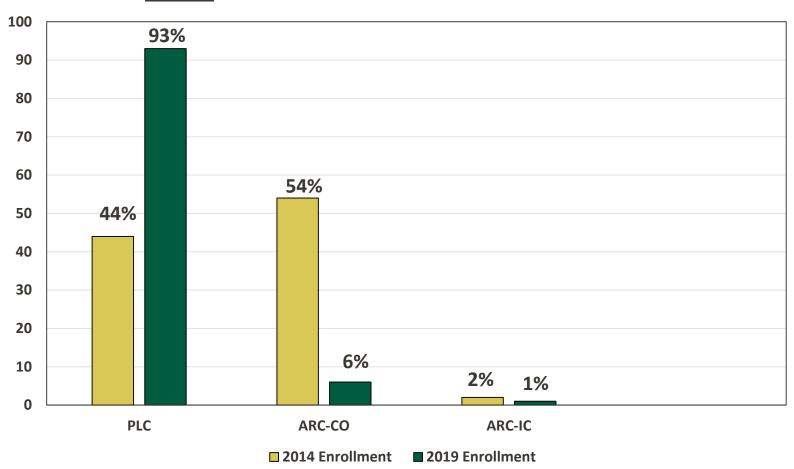
# US ARC/PLC Election Results

#### **Soybean** Enrollment in 2014 FB vs. 2019 Enrollment



# US ARC/PLC Election Results

#### Wheat Enrollment in 2014 FB vs. 2019 Enrollment



#### Effective Reference Prices for ARC & PLC

Crop Years 2019, 2020, and 2021

	2019	2020	2021*
Corn	\$3.70	\$3.70	\$3.70
Soybeans	\$8.40	\$8.40	\$8.40
Wheat	\$5.50	\$5.50	\$5.50

<sup>\*</sup>Projected as of December 10, 2020

### 2019 PLC & ARC-CO Payments\*; IL

#### **2019** PLC Payment Rates-Final

- Corn: \$.14/bu (\$3.70 EFR - \$3.56 Final MYA)

- Soybeans: \$0 (\$8.40 EFR - \$8.57 Final MYA)

- Wheat: \$.92 (\$5.50 EFR - \$4.58 Final MYA)

#### **2019 ARC-CO Payments: IL Counties**

	Corn Non-Irrigated	Corn Irrigated	Soybeans Non-Irrigated	Soybeans Irrigated	Wheat Non-Irrigated	Wheat Irrigated
# of Counties Receiving Payment	41	22	77	37	95	3
Average Cty Payment	\$11.22	\$27.63	\$24.55	\$20.53	\$31.81	\$20.77
Largest Cty Payment	\$60.30	\$81.20	\$65.35	\$67.16	\$45.68	\$40.74

<sup>\*</sup>PLC and ARC-CO payments are made on 85% of base acres

<sup>\*\*</sup>Source: USDA/FSA

### 2020 MYA Projections Current Crop Year

2020 Crop Year Market Year Average Price Projections (as of January 12, 2021)

- Corn: \$4.20

- Soybeans: \$11.15

- Wheat: \$4.85

Using those projected MYA prices (which will change), PLC projected payments for the 2020 crop year:

- Corn: \$0.00 (\$3.70 EFR - \$4.20 Projected MYA)

- Soybeans: \$0.00 (\$8.40 EFR - \$11.15 Projected MYA)

- Wheat: \$0.65 (\$5.50 EFR - \$4.85 Projected MYA)

Recent commodity price rallies reduce PLC payments and reduce likelihood of ARC-CO payments

#### 2021 Decision

#### What we know:

• Effective Reference Prices:

- Corn: \$3.70

- Soybeans: \$8.40

- Wheat: \$5.50

ARC-CO and ARC-IC Benchmark Prices:

- Corn: \$3.70

- Soybeans: \$8.95

- Wheat: \$5.50

2021 Crop Year ARC-CO Revenue Guarantees per county are available

#### 2021 Decision

### Other factors to possibly consider:

- Market outlook
- Your personal risk tolerance preference
- Potential payment projections; U of I's farmdoc 2018 Farm Bill What If Tool (Excel spreadsheet) at:
  - https://farmdoc.illinois.edu/fast-tools/arc-co-plc-model
- Supplemental Coverage Option (SCO)
  - Only available on farms that elect PLC

### 2018 Farm Bill Resources

#### FSA:

• https://www.fsa.usda.gov/programs-and-services/arcplc\_program/index

#### **Farmdoc:**

- ARC/PLC Tool: https://fd-tools.ncsa.Illinois.edu/
- 2018 Farm Bill What If Tool (Excel spreadsheet) at:

https://farmdoc.illinois.edu/fast-tools/arc-co-plc-model







The Farm Legacy — Planning for Tomorrow Joe Buhrmann, Manager, Planning Support

## Why it is Important to Plan

- Identify objectives
- Select proper strategies to accomplish objectives
- Review your progress

"If you don't know where you are going, you are certain to end up somewhere else." Yogi Berra

## What Are Your Objectives?

- Do you want the farm continued by the next generation?
- Or held for retirement purposes then sold?

Do you need/want to minimize potential tax liability at death?

Do you want equitable treatment for farm and non-farm heirs?

## Objectives Are Situational

- Every farm family situation can be different
- So each family may have different objectives
- Planning needs depend on your specific situation

COUNTRY Financial® and our representatives cannot give tax or legal advice. Any information we provide reflects our understanding of current tax laws. Tax laws are subject to change and reinterpretation. We recommend you consult legal and tax counsel of your choice before making any decisions regarding your personal planning needs.

### Key Documents

• Will

Durable Power of Attorney for Finance

 Durable Power of Attorney for Healthcare Living Will Advanced Medical Directive

## Law of Intestacy

- In absence of a will property passes according to state law
- Varies by state
- Common examples
  - One-half would be passed to surviving spouse. The remaining one-half would be passed to the children (regardless of age).
  - If all children are issue of the surviving spouse also, spouse gets entire estate. If any children from prior marriages, ½ to spouse, ½ to children.

COUNTRY Financial® and our representatives cannot give tax or legal advice. Any information we provide reflects our understanding of current tax laws. Tax laws are subject to change and reinterpretation. We recommend you consult legal and tax counsel of your choice before making any decisions regarding your personal planning needs.

# Law of Intestacy

Probate Property	Non Probate Property
Individual's Name	Title – Joint Tenants
Tenants in Common ownership interests	Life Insurance with beneficiary other than estate
Made payable to estate	Retirement plan with beneficiary other than estate
	POD / TOD accounts

### Guardian for Minor Child

- Without a will, court will appoint a guardian for the minor child
- No guarantee guardian will be surviving parent
- Reporting responsibilities

# Advantages of a Will

- Avoid distribution under Law of Intestacy
- Ability to name guardian
- Waive probate bond
- Choose the executor
- Defer distribution to minors
- Make specific bequests

# Other Contingency Planning

- Durable Power of Attorney
  - Finances / Property
  - Health Care
- Living Will / Advance
- Health Care Directive

# Meet Our Farm Family

Mary and Clifford Jones

Both Age 65

# Mary and Clifford Jones

- 2 adult children Bill and Bob
  - Only Bill involved in farm
- Own 500 acres
  - Valued at \$4,000 per acre
- Primary objectives
  - Farm continuation
  - Equitable treatment of children

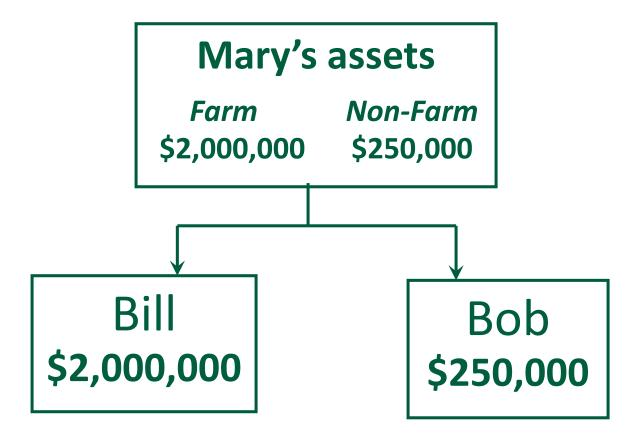
### The Jones' Concerns

- Should Bill have the opportunity to continue farming?
- Should we treat both children equally?
- Can we treat both Bill and Bob unequally and still be fair?
- Can Bill who wants to farm afford to buy-out Bob?
- Should the farm be continued as a unit or split up?

## Methods For Continuing The Farm

- Outright gifts or bequests
- Option to purchase
- Installment sale
- Buy-sell agreement

## Outright Gifts Or Bequests



## Outright Gifts Or Bequests

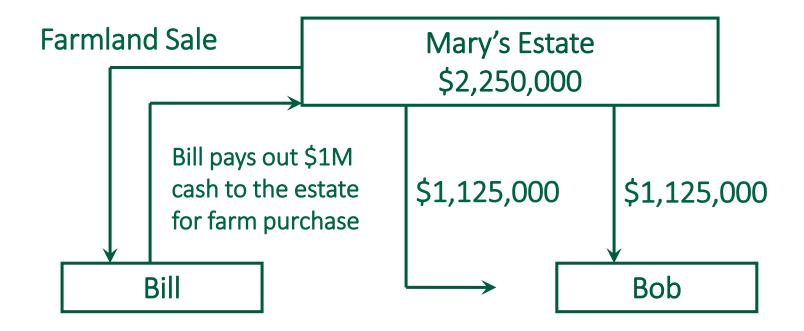
#### Have they met their primary objectives

- Farm continuation yes
- Equal treatment no

#### Tax issues

- Estate or Gift Tax
- Income Tax
- Basis Transfer

## Option To Purchase



# Option to Purchase

#### Will or trust can specify terms

- Price
- Interest rate
- Payment period
- Timing

Non-binding

From the Law Offices of John Douglas, Attorney at Law 101 S. Main Street Anywhere, USA 00099

January 2, 2010

#### Last Will and Testament of Clifford Jones

I, Clifford Jones being of sound mind and body do hereby leave my farm, all the farm equipment, machinery, tools, livestock, feed and all the vehicles or other property licensed and owned by the farm to my children, Bill and Bob Jones.

I direct the farm to be sold at fair market value to my son Bill who is currently the operator. The cash proceeds to be divided evenly between Bill and Bob.

To my son, Bob Jones, I leave my model train sets and my horse Rowdy. To my son Bill Jones, I leave my coin and knife collections.

## Mary and Clifford Select...

#### Option to purchase method for Bill

 At last-to-die of Mary and Clifford, Bill will act on an option to buy the farm property

#### Have they met their primary objectives

- Farm continuation yes
- Equal treatment yes

# How will Bill pay for this purchase?

- Pay Cash
- Save
- Borrow
- Life Insurance

### Borrow

### How much money is needed for Bill to purchase the farmland?

\$2,000,000 Total Farmland

Less: Bill's share -\$1,000,000

Needed to buy out Bob \$1,000,000

#### Annual payment required

85,972 6% interest for 20 years

\$1,719,434 Total outlay

### Borrow

#### Advantages:

- Interest paid may be income tax deductible
- Spreads payments over time
- Payments are made with an inflated dollar

	CHEDULE F Profit or Loss From Farming FARsch to Form 1940, Form 1980 R, Form 1941, Form 1985, or Form 1985.						2009
P Attach to Form 1040, Form 1040HR, Form 1041, Form 1055, or Form 1055 intra menustration (42)  P See Instructions for Schedule F (Form 1040).						٥.	Atlachment Sequence No. 14
	f progrietor	P det Hatden	G18 1GF G0	mercus e (e on	110405	Social rec	urity samber (594
							,
A Pi	scipul product. Describe in one o	r two words your principal o	rop or act	ivity for the cur	ent tax year.	D Enter	code from Part IV
							yer ID number ER4, if any
	ounting method: you "materially participate" in the	(1) Cash	-1 2552	(2) Acc		Щ	
Part		Method, Complete Part					
		f Ilvestock held for draft,					
1	Sales of Eventock and other its	me you bought for results		1			
2	Cost or other basis of livestock			2			
٥	Subtract line 2 from line 1 .					0	
4	Sales of Eventock, produce, go Cooperative distributions (Form)		Ceetur		5b Tavable amoun	1 20	
60	Agricultural program payments			-	6b Tavable amoun		
7	Commodity Credit Corporation		:				
	000 loans reported under elec	ton				76	
ь	OOC loans forfelied				70 Tavable amoun	1 70	
٩,	Grop insurance proceeds and : Amount received in 2009 .		us pee pa	ger-ak	0b Tavable arroun		
	If election to defer to 2010 is at			0d Amor	et deferred from 2006	0d	
	Quators hire (meetine work) in					9	
10	Other income, including federal	and state gasoline or fuel tax	credit or ref	fund (see page )	-sq		
11	Gross in come. Add amounts figure your income, enter the a				the accrual method		
Part		sh and Accrual Method.			· · · · · · · •	1 ***	
		al or living expenses suc				me.	
12	Car and truck expenses (see page		2		nd profit-sharing	$\Box$	
47	F-S, Also attach Form 4562 .	12	₩.			25	
15	Chemicals	10	₩°		aee (see page F-5); machinery, and		
14	Conservation expenses (see page F-5)	14			machinery, and	200	
15	Oustons him (mechine work) .	15			d, animals, etc.)	200	
16	Depreciation and section 17		1 1-		nd maintenance	27	
	expense deduction not claims elsewhere (see page F-S)	d 15	1 1-		d plants		
17	Employee benefit programs oth		_				
**	than on line 25	17	ة لــــــــــــــــــــــــــــــــــــ			31	
10	Feed	10	_	2 Utilities.		82	
19	Fertilizers and lime	19	_		breeding, and medicine	50	
21	Freight and trucking	20	₩°	a one eq	ense (specify):	349	
22	Insurance jother than bealth)	22		ь		34b	
20	Interest:		$\Box$	•		340	
•	Mortgage (peld to banks, etc.)	25a	+	d		341	
24	Other Labor hined (less employment credits	25b	+	: —		344	
24 35	Total expenses. Add lines 12		ation are	Instructions		Þ 55	
36						-	
	Het farm profit or (lose). Subtract line 35 from line 11. Pathwarkips, see page F-7.  If a profit, ester the profit on both. Form 1040, line 40, and 6 obsetule 65, line 1s; on Form 10406Hs, line 90; or on Form 1041, line 6.					56	
22	• If a lose, you must go to line			at in this sec			
ar.	if you have a loss, you reset the • If you checked 37s, enter the					57» [	All investment is stirble.
	1040HR, Ene 19; or on Form						Summinument in not at the .
				e limited.			

### Borrow

#### Disadvantages:

- Must come to terms with lender
- Must pay back principal + interest
- Profitability must be increased to cover loan payments
- Must accumulate a down payment
- Interest rates and profitability fluctuate

### Life Insurance

### How much money is needed for Bill to purchase the farmland?

\$2,000,000 Total Farmland

-\$1,000,000 Less Bill's share

Needed to buy out Bob \$1,000,000

Annual premium required

17,540 20 years\*, SUL, both age 65

\$ 350,800 Total outlay

<sup>\*</sup>Dividends not available with all types of life insurance and cannot be guaranteed. Rates are an example only.

### Life Insurance

#### Advantages:

- The event (death) that creates the need, also creates the money
- Death benefit is paid income tax free
- Built in inflation guard (dividends\*)
- Facilitates buy-sell agreement
- Minimizes disputes among children



<sup>\*</sup>Dividends not available with all types of life insurance and cannot be guaranteed

### Life Insurance

#### Disadvantages:

- Premiums must be paid in advance
- Not everyone can get life insurance



## Which Option Is Best?

# \$1,000,000 Needed

Method	Amount Per Year	Number of Years	Total Outlay	Per Acre
Borrow	\$85,972	20	\$1,719,434	\$6,877.74
Life Ins	\$ 17,540	20	\$ 350,800	\$1,403.20

Sample life insurance rates. Your rate may vary.

### Federal Tax Issues

- American Taxpayer Relief Act of 2012 Tax Cuts & Jobs Act of 2017
  - 'permanent' fix
- 2020 / 2021 estate exemption \$11,580,000 / \$11,700,000
- Maximum estate tax rate 40%

### State Tax Issues

#### Varies by state

- Claim maximum federal credit
- State inheritance tax
- State estate tax

#### State estate tax exemptions for 2021

- Illinois \$4,000,000
- Minnesota \$3,000,000
- Oregon \$1,000,000
- Washington \$2,193,000

### Summary

- Your family's specific objectives
- Operating child's needs versus the non-operational family members
- Different farm continuation solutions
- Funding options cash, saving, borrowing, or life insurance

### How Can COUNTRY Help?

- One person you know and trust backed by a team of experts
- Putting our experience and financial strength to work for you
- Providing a tangible plan to help achieve your financial security

77

Questions?

### Disclosures

Life insurance policies issued by COUNTRY Life Insurance Company®, Bloomington, IL.

Fixed Annuities issued by COUNTRY Investors Life Assurance Company<sup>®</sup>, Bloomington, IL. Investment management, retirement, trust, and planning services provided by COUNTRY Trust Bank®.

Not FDIC Insured No Bank Guarantee May Lose Value

COUNTRY Financial® is not affiliated with and does not endorse or recommend the services of third part speakers or advisors.

The products and services discussed in this informational presentation may not all be offered by the COUNTRY Financial® family of affiliated companies or their representatives. Product availability varies by state. COUNTRY Financial® and our representatives cannot give tax or legal advice. Any information we provide reflects our understanding of current tax laws. Tax laws are subject to change and reinterpretation. We recommend you consult legal and tax counsel of your choice before making any decisions regarding your personal planning needs. Wills and Trusts are important legal documents. You are urged to consult an attorney for more information.

### Thank you

Let us know how we can help you.

COUNTRYFinancial.com 866-COUNTRY





## The Election's Over - Now What?

Adam Nielsen
Director of National Legislation & Policy Development
Illinois Farm Bureau



## Takes on incoming Biden Administration

- Razor thin Democrat majorities in House and Senate leave the President-elect with little margin for error and rule out overly ambitious agendas.
- Biden will focus on getting cabinet appointees through the Senate, a handle on out-of-control COVID, getting kids in school and people back to work.



## A few more Biden Administration Takes

- There will be a brief opening for policy and agreement. Unless something else dramatic happens, he'll have through 2021 to get a couple of items through Congress.
- President Biden and House and Senate leadership will have to be very selective on those issues.
- At some point, in the run up to the 2022 midterms, Republicans will become the party of "no" - the 2024 campaign will begin and criticism of 'out of control' spending will be prevalent.



### New players to work with

- IL Congressional delegation didn't change much New Reps. Mary Miller - R15 and Marie Newman - D3
- Senator Durbin's role will be far more significant Assistant Majority Leader and Senate Judiciary Chairman
- House Ag Committee Chairman David Scott GA, Ranking member GT Thompson - PA (IL Reps Rodney Davis & Cheri Bustos)
- Senate Ag Committee Chair Debbie Stabenow MI; Ranking member John Boozman



# Billions in Ad-hoc support + "Beans in the Teens" = A Likely Policy Adjustment/Reckoning

- Less likely to see any additional ad-hoc support past the next COVID relief bill and that could be minimal.
- Looks like March/April at the earliest for \$20/ac CFAP payment enacted at the end of the last Congress. Obviously, no more CFAP or MFPs.
- Carbon will be the next opportunity for "ad-hoc support." It's pretty high on the Biden administration's USDA priority list. No idea on timing or specifics on delivery. Best guess 2022.
- As it looks today, Ag will likely pay a price in the next (2023) Farm Bill.

## What we hope to work on in the 117<sup>th</sup> Congress

- High octane, low carbon biofuels.
- Ambitious trade agenda that expands our markets.
- Incentivize and reward farmers for soil health practices that sequester carbon. Oppose climate policy that would increase production costs.
- Infrastructure investments that cut our costs and make us more competitive.
- Defend essential Tax Cuts and Jobs Act provisions.



## Potential tactic -Budget Reconciliation

- If the budget calls for reconciliation, it tells certain committees to change spending, revenues, or deficits by specific amounts. Each committee writes a bill to achieve its target, and if more than one committee is told to act, the Budget Committee puts the bills together into one big bill.
- Under reconciliation, any bills with tax or spending provisions would need only a simple majority. End run around the Senate filibuster.
- Republicans used reconciliation to move Tax Cuts and Jobs Act.



# We hope 2021 doesn't bring another crisis

- 2018 Trade War Lost Markets and MFP 1.0
- 2019 Late Planting Disaster → WHIP+ Strong production MFP
   2.0 and Inaccurate crop reports USMCA passage
- 2020 COVID, Extraordinary Market Disruption and CARES relief (PPP-EIDL and CFAP 1.0
- 2021 CFAP 2



## Biden's USDA will focus on climate

- Roughly 10 percent of U.S. GHG emissions are attributed to agriculture.
- President-elect Biden's team has talked about establishing a climate bank in the Commodity Credit Corporation (CCC).
- Food & Agriculture Climate Alliance (FACA) began working in July to lay the groundwork and build industry support for a program that would reward farmers for soil health practices that sequester carbon and provide opportunities to sell into a market.
- Illinois Farm Bureau met with the Biden USDA Transition team to further discuss opportunities and implementation concerns.

## Mixed bag at EPA

- There's still potentially another shoe that could on concessions to the oil industry on RFS as the Trump EPA folds up its tent.
- Otherwise, under Biden we anticipate a much more favorable approach to renewable fuels at EPA.
- Congress will have to address how EPA will set Renewable Volume Obligations after 2022.



## China a little behind on Phase I commitments

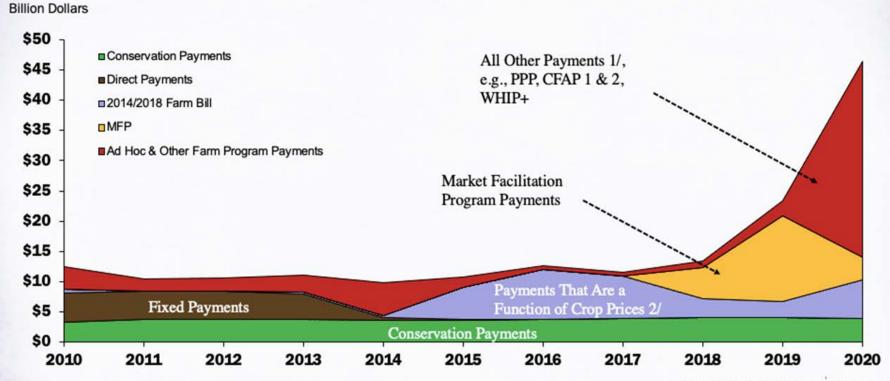
#### Figure 1. U.S.-China Phase 1 Tracker for Agriculture Products





Source: IHS Markit, Census Bureau, Farm Bureau Calculations

#### **Direct Government Payments to Farm Producers**



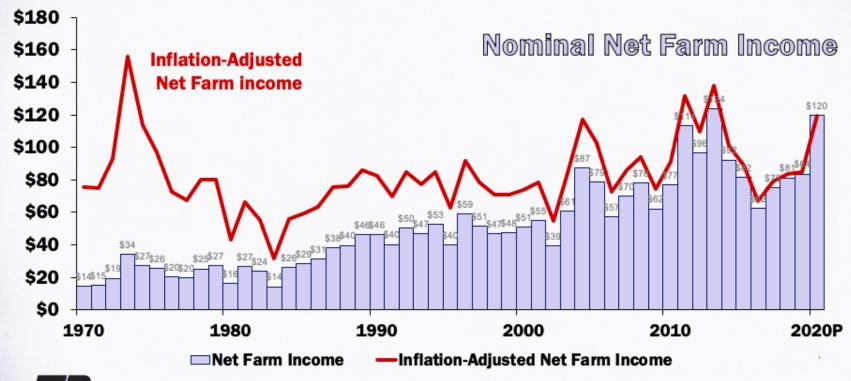


1/ "All other program payments" includes supplemental and ad hoc disaster assistance, which in 2020 includes payments from Coronavirus Food Assistance Programs and the Paycheck Protection Program. 2/ Includes Price Loss Coverage, Agriculture Risk Coverage, Ioan deficiency



#### Real and Nominal U.S. Net Farm Income

U.S. Farm Sector Nominal and Inflation-Adjusted Net Farm Income, Billion Dollars

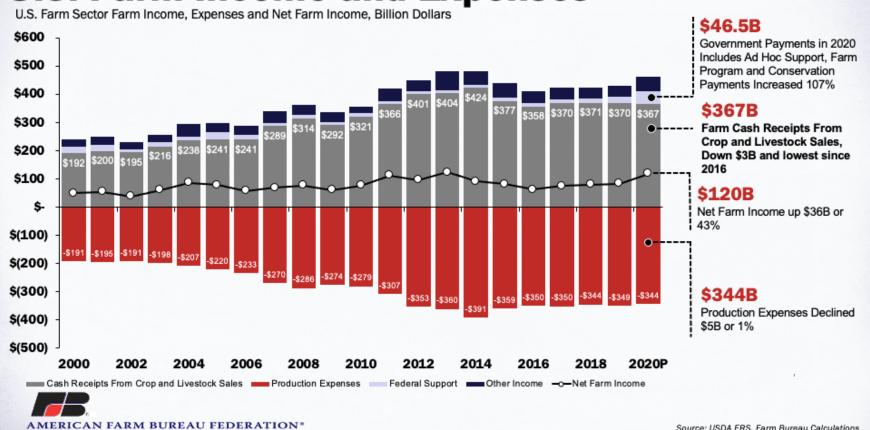




Source: USDA ERS, Farm Bureau Calculations



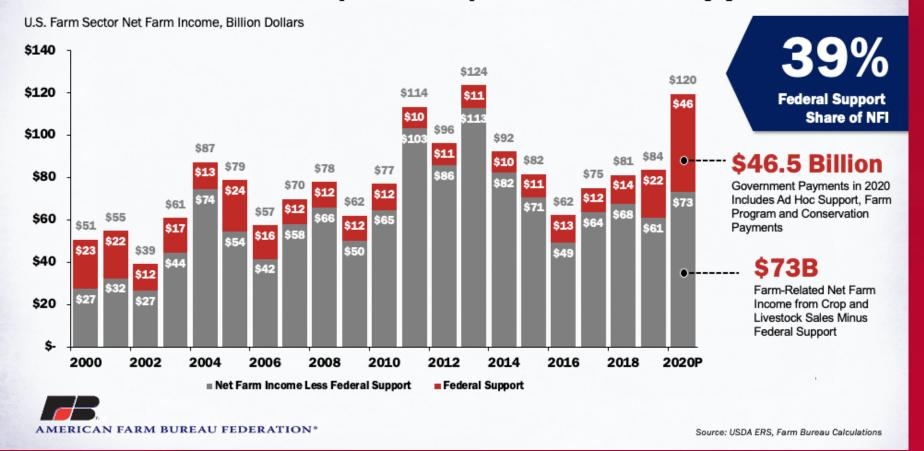
#### **U.S. Farm Income and Expenses**



Source: USDA ERS, Farm Bureau Calculations



#### Net Farm Income w/ and w/o Federal Support





# Top 8 - IFB Focused Ag Districts - 99% IL House Districts by Value of Ag Production

```
• IL 15 - 19/435 - $4.249 bil -- 25%
```

- IL 18 22/435 \$3.59 bil -- 21%
- IL 16 29/435 \$2.979 bil -- 17.5%

```
IL 17 - 34/435 - $2.563 bil -- 15.1% Ag Committee
```

- IL 13 55/435 \$1.884 bil -- 11.1% Ag Committee
- IL 12 123/435 \$806 mil -- 4.7% Ag Committee
- IL 14 160/435 \$509 mil -- 3.0%
- IL 02 200/435 \$295 mil -- 1.7 %



### Budget Reconciliation

- If the budget calls for reconciliation, it tells certain committees to change spending, revenues, or deficits by specific amounts. Each committee writes a bill to achieve its target, and if more than one committee is told to act, the Budget Committee puts the bills together into one big bill.
- Under reconciliation, any bills with tax or spending provisions would need only a simple majority. End run around the Senate filibuster.
- Republicans used reconciliation to move Tax Cuts and Jobs Act



## Thank you!

